

Index	2
Safety information	2
Content	2
Technical	3

Specifications	3
Clamp mounting	4
Cable information	5
List of symbols	6

SAFETY INFORMATION












Disconnect the power supply before installing or maintaining

Make sure all connectors are connected properly Use a source of AC power that complies local electrical codes Block access below the work area when maintaining the unit


Don't modify or install genuine parts on this product Don't install in a flammable or explosive area

CONTENT



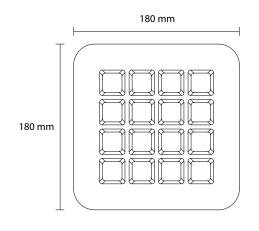


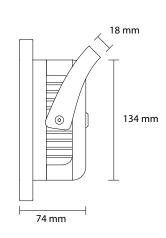


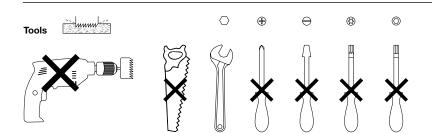




CLAMP MOUNTING









LED:

16 x Cree or Luxeon

Available colours: Extra warm white 2700K, Warm white 3000K,

neutral white 4000K and fresh white 5000K

Lenses:8°, 12°, 30°, 60°, 12x46°Power supply:200~240 VACPower consumption:Max. 20 WattCable length:200 cmHousing:ABS / aluminum


Weight: 870 gr
IP value: IP20

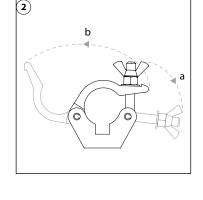
Measurements: 74 x 180 x 180 mm (hxwxd)

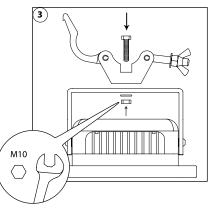
Ambient temperature: -10° C till +40° C

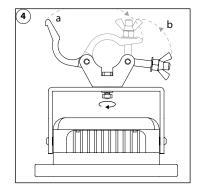
ACCESSORIES

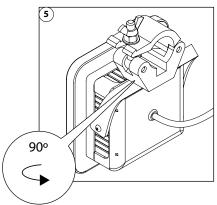
872010 CLS Dimmer electr. 1-10V for MT35/MTD44 LED driver 872019 CLS Dimmer Jung phase cut max. 270VA 230-240VAC 113000 CLS LDC-41 DMX LED dimmer 4 channels

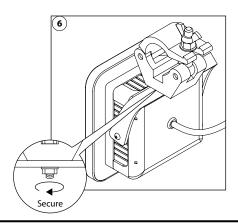













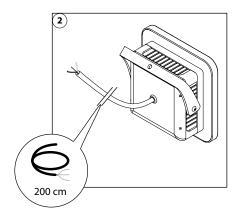


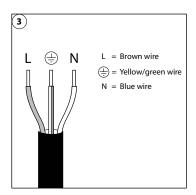


CABLE INFORMATION

LIST OF SYMBOLS







2015 CLS LED BV. All rights reserved. Information subject to change without notice, CLS LED BV and all affiliated companies disclaim liability for injury, damage direct or indirect loss, consequential or economic loss or any other loss occasioned by the use of, inability to use or reliance on the information contained in this manual. No part of this manual may be reproduced, in any form or by any means, without permission in writing from CLS LED BV. Other legal information can be found in our General conditions, found on the back of your CLS-LED BV invoice, inside the CLS catalogue or on our website www.cls-led.com/voorwaarden.pdf

5



0







Application area Indoor or outdoor

Application area

Floor, wall or ceiling

Fixture is horizontally rotatable, indicated in degrees

Fixture is vertically rotatable,

indicated in degrees **Multiple connection**

Daisychain connectivity

Installation depth

Installation size

In centimeters

Cable length

Driver

Weight

Pressure

Lifespan

Lenses

LEDs

fixture

Plug & play

Availble lenses,

indicated in degrees

Kind of LED used in the

Easy connection using the

SmartConnect system

Maximum cable attached

Inclusive or exclusive

In grams/kilograms

Maximum pressure on

Of the light source in hours

the fixture in kg/cm²

to the fixture in centimeters

In centimeters

Swivel

Swivel





Ingress Protection classifies the degrees of protection provided against the intrusion of the product









Available colours; Amber, blue, red or green





White colour temperature In different Kelvin values: Cold white, neutral white, warm



white or extra warm white Colour changing RGB, RGB-W, RGB-A



or AWB



Dynamic White Stepless control of white light







Cutting length



cutting marks LED pitch



Pitch between the LEDs in millimeters



Power supply In VDC, VAC or milliAmpere





Power consumption In VA or Watt









Dimmable 1-10 Volt, Phase, individual



or DMX dimmable



Magno dimming



Accurate dimming from 100 - 1% by using a magnet



DMX input Fixture works on DMX512



protocol



Combined product Compose your own fixture



Warranty
3 years warranty on the product



Conformité Européenne CE marking for free marketability of industrial goods within the EU



6

Energy label



